

पुला International School

Shree Swaminarayan Gurukul, Zundal

Class -III MATH-MAGIC Explaination & Exercise corner Vear:- 2020-2021



Chapter 1

Where to Look From

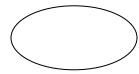
- * Summary
 - ❖) Introduction of 2- d shapes.
 - ❖) Different views of an object.
 - **♦**) Use the dot grid given below to draw different sizes of squares and rectangles.
 - **❖**) Mirror images.
 - **❖**) Line of symmetry.
 - **❖**) Mirror halves.
 - *) Activity.

Introduction of 2-d shapes



Sides: - Zero

Corners:- Zero



Sides: - Zero

Corners:- Zero

Circle

Oval



Sides: - 3

Corners:- 3



Sides: - 5

Corners:- 5

Triangle

Pentagon



Sides: - 6

Corners:- 6



Sides: - 4

Corners:-4

Hexagon

Square

Different views of an object

What is object?

Ans: Object is a material thing which can be seen or touch. The different types of views are front view, top view, side view.

Front view: - Front view is what you see from front, when you look at something.

Side view: - Side view is what you see from side, when you look at something.

Top view: - Top view is what you see when you look at something from directly above.


Examples are as follows.

S. No.	Object	Front -view	Side -view	Top -view
(a)	A military tent Top Front			
(b)	Top Side			

• YouTube video link for different views of an object.

https://youtu.be/zyb0VwwIueQ

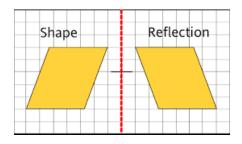
Use the dot grid given below to draw different sizes of squares and rectangles

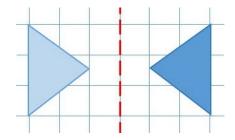


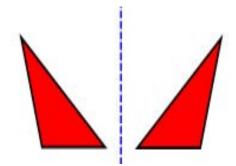
Mirror images


An image which is like a reflection in a mirror. Everything is the same, except reversed.

Examples are as follows.









И

CO

Line of symmetry

A line dividing a figure into two identical parts is called the line of symmetry. There are 3 types of line of symmetry.

- 1) Vertical line of symmetry.
- 2) Horizontal line of symmetry.
- 3) Oblique line of symmetry.


• YouTube video link for line of symmetry

https://youtu.be/_Xs56r9o3Tw

Mirror halves

Mirror halves are a type of symmetry in which one half of the object is the mirror image of the other.

Examples are as follows.




• YouTube video link for line of symmetry and mirror halves

https://youtu.be/-fRGFhbzxDw

Activity

Draw the line of symmetry for the following figures.



EXERCISE CORNER

Q1.Underline the correct view to look at these things:



TOP / SIDE / FRONT



TOP / SIDE / FRONT

Q2. Fill in the blanks.
a) A triangle has line segments.
b) A circle has line segments.
c) A rectangle has line segments.
d) A square has sides and corners.
Q3. Write the shape of the following.
a) The base of your bottle is
b) Shape of a bread sandwich is
c) Shape of laddoo is
d) Bangle has the shape of
Q4. Draw the Line of Symmetry for the following:

Chapter 2 Fun with Numbers

- >Summary
- ❖) Fill in the blanks.
- **\Delta**) Write the expanded form of the following.
- **❖)** Counting by 10's, write the next number.
- ❖) Counting by 10's, write the backward number.
- ❖) Counting by 50's, write the next number.
- **\(\ldots \)** Complete the patterns in sequence.
- Activity

Fill in the blanks

- 1) The smallest one digit number is $\underline{\mathbf{1}}$.
- 2) The greatest one digit number is **9**.
- 3) The smallest two digit number is <u>10</u>.
- 4) The greatest two digit number is **99**.
- 5) The smallest three digit number is <u>100</u>.
- 6) The greatest three digit number is **999**.

Write the expanded form of the following

- 1) 432 = 4 hundred + 3 tens + 2 ones.
- 2) 789 = 7 hundred + 8 tens + 9 ones.
- 3) 987 = 9 hundred + 8 tens + 7 ones.
- 4) 234 = 2 hundred + 3 tens + 4 ones.
- - You Tube link for expanded forms.

https://youtu.be/4AF7xj7pmWc

Counting by 10's, write the next number

- 1) 628, **638, 648, 658, 668.**
- 2) 230, **240, 250, 260, 270.**
- 3) 445, <u>455, 465, 475, 485.</u>
- 4) 100, <u>110, 120, 130, 140.</u>
- 5) 343, **353, 363, 373, 383.**

Counting by 10's, write the backward number

- 1) 200, **190, 180, 170, 160.**
- 2) 450, <u>440, 430, 420, 410.</u>
- 3) 670, <u>660, 650, 640, 630.</u>
- 4) 510, 500, 490, 480, 470.
- 5) 300<u>, **290**, **280**, **270**, **260**.</u>

Counting by 50's, write the next number

- 1)400, <u>450, 500,550, 600.</u>
- 2) 750, **800, 850, 900, 950.**
- 3) 600, <u>650, 700, 750, 800.</u>
- 4) 350, <u>400, 450, 500, 550.</u>
- 5) 100, **150, 200, 250, 300.**

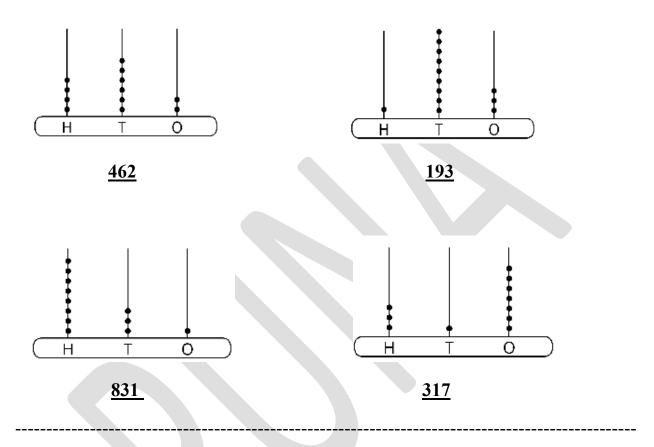
Complete the patterns in sequence

- 1) 315, 325, 335, 345, **355, 365, 375.**
- 2) 780, 770,760, 750,**740, 730,720.**
- 3) 600, 605, 610, 615, **620,625,630.**
- 4) 735,730, 725, 720,<u>**715**</u>, **710**,**705**.
- 5) 820, 830, 840, 850, **860, 870, 880.**
 - You Tube link for patterns

https://youtu.be/d51bsZwPKVw

Activity

Count the beads on the abacus and write the numbers.



EXERCISE CORNER

Q1.Word problems

a) Kavya skips counting by 50's and started counting backward from 600 to 350. Write the numbers she counted.

Sol: 550, 500, 450, 400.

b) Raj jumps 5 steps forward starting from 100 till 130. Write the numbers he jumped.

Sol: 105, 110, 115, 120, 125.

Sol: Swati bought more number of candies.

Q2.MCQs

a) I have 4 in my ones place. I am more than 42 but less than 50. What number am I?

- a) 44
- b) 54
- c) 404
- d) 92

b) I am an odd number. I am between 315 and 323. The sum of my digits is 6. What number am I?

- a) 321
- b) 317
- c) 980
- d) 411

c) How many hundreds are there in 594?

a) 4

- b) 5
- c) 9 d) none

Q3. Using the cards given below, represent the following numbers.

a)
$$56 =$$

b)
$$134 =$$

c)
$$500 =$$

$$d) 635 =$$